



Mark DENHAM Fund Manager

# **EQUITY INVESTING BEYOND MARKET TIMING**

6<sup>th</sup> July 2023

#### MARKETING COMMUNICATION

Please refer to the KID/KIID prospectus of the fund before making any final investment decisions Welcome to the Carmignac's Direct Line. This meeting is being recorded and will be made available in our Pro-Space in our website. You will need to register in order to be able to access the meeting. By attending the meeting, you consent to its recording and the fact that it will be available in our Pro-Space. You have the right to access, rectify or delete your personal data. Please go to our website and access our Privacy Policy at the bottom of the page for further information on the use of personal data and the right of access.



### CARMIGNAC PORTFOLIO GRANDCHILDREN

#### Why this strategy?

A **sustainable developed market equity fund focused on compounders** – high quality companies with regular profitability over the years that reinvest their earnings for future growth



A robust process to unearth Compounders

A **proven selection process** to identify companies that can **compound their earnings over time** 

An optimization of market cyclicality

An adjustment of the "cyclicality" of the portfolio according to the economic cycle



SFDR Fund Classification\*\*





Sustainable objective based on UN SDGs







Article 9 Fund with an unrestricted playground aiming to achieve a a positive contribution via a sustainable framework based on UN SDGs and on strict exclusions

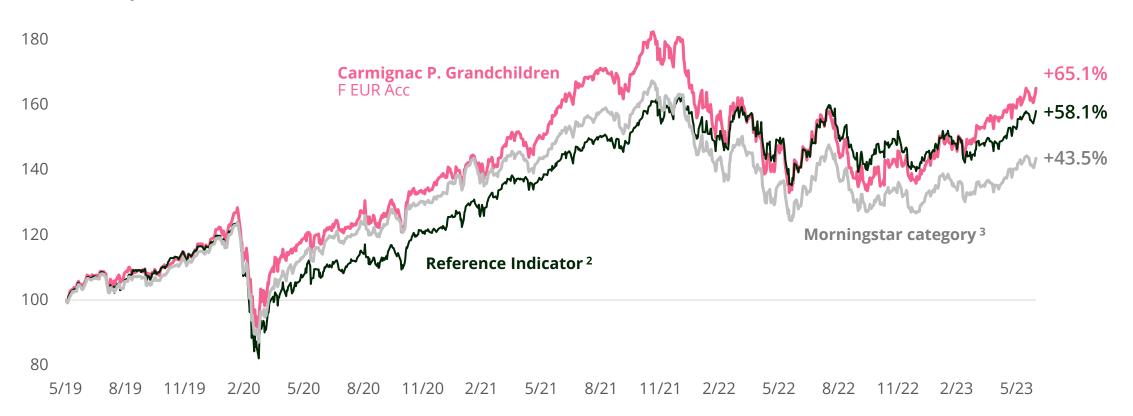
\*https://www.lelabelisr.fr/en/; https://www.towardssustainability.be/; https://www.febelfin.be/fr; Socially Responsible Investment, https://www.carmignac.fr/fr\_FR/nous-connaitre/investissement-socialement-responsable-isr-1252. ISR and Febelfin labels obtained respectively in January and February 2020. SFDR Fund Classification: Article 9 starting 1st January 2022. Sustainable Finance Disclosure Regulation (SFDR) 2019/2088. For more information, please refer to EUR-lex Source: Carmignac, 30/06/2023



### **PERFORMANCE REVIEW**

Carmignac Portfolio Grandchildren

#### Cumulative performance since launch<sup>1</sup>



1) Inception date: 31/05/2019 2) Reference indicator: MSCI World Index in EUR (Reinvested net dividends). Performance of the F EUR acc share class. 3) EAA Fund Global Large-Cap Growth Equity. Past performance is not necessarily indicative of future performance. The return may increase or decrease as a result of currency fluctuations. Performances are net of fees (excluding possible entrance fees charged by the distributor). Source: © 2023 Morningstar, Inc. All Rights Reserved, Carmignac, 30/06/2023.



### DIFFERENT BY DESIGN

Our Investment Process and SDG-Aligned Stock Selection

**Quality** at the core of the investment process



**Sustainable Objective** 

100%

in the portfolio (excl. cash)



Source: Carmignac, 2023



### **OVERVIEW OF THE INVESTMENT PROCESS**











#### **SRI Investment Universe**

- Developed markets only
- > **\$1 bn** market cap
- Exclusions on:
  - Energy
  - Ethical including tobacco, alcohol, weapons...
- CCC ESG ratings

#### **SRI Screening**

 Positive alignment based on UN SDGs: at least 50% of company revenues / CAPEX

#### **Financial Screening**

- Profitability via operating margin analysis (5y average, volatility, delta...)
- Reinvestment via an implied growth calculation based on Holt CFROI and payout ratio

#### **Fundamental Analysis**

- Qualitative & quantitative
   ESG analysis via our
   proprietary system START
- Understanding growth longterm drivers / forecasts
- Balance sheet analysis
- Leverage / Debt situation
- Valuation examination

#### **Sizing Management**

- Sizing management based on our conviction in the business model
- Assessing the macro sensitivity of our holdings
- Adjust the portfolio according to the stage of economic cycle

~1300 STOCKS

~500 STOCKS

~250 STOCKS

~40 STOCKS

~1% to 10%

Internal methodology for illustrative purposes only. Portfolio composition may vary over time. Source: Carmignac, April 2023

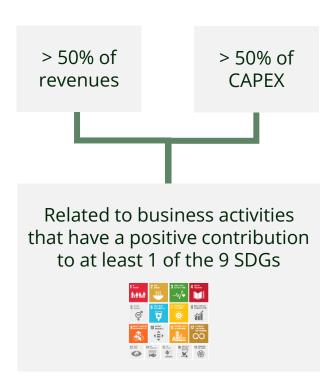


## - POSITIVE ALIGNMENT BASED ON UN SDGS

#### Focus on 9 out of 17 UN SDGs

### 6 CLEAN WATER AND SANITATION 8 DECENT WORK AND ECONOMIC GROWTH 9 INDUSTRY, INNOVATION AND INFRASTRUCTURE 10 REDUCED INEQUALITIES SUSTAINABLE CITIES CONSUMPTION 16 PEACE, JUSTICE AND STRONG

How is a company considered to be SDG-aligned?



**Objective** 

100%

sustainable investments in the portfolio (excl. cash)

UN's Sustainable Development Goals (SDGS) are a collection of 17 interlinked global goals designed to be a "blueprint to achieve a better and more sustainable future for all". For more details: <a href="https://sdgs.un.org/goals">https://sdgs.un.org/goals</a> As part of our sustainable investment journey, Carmignac Gestion uses the United Nations Sustainable Development Goals as illustrations of the company Outcomes Framework. The SDG logos, icons, colour wheel and design rights are and remain the property of the United Nations. Carmignac Gestion is a UN PRI signatory but is in no way affiliated with the United Nations. The United Nations did not endorse the content or data behind the SDG logos, icons and colour wheel. All content and data related to each UN SDG are compiled by Carmignac. Source: Carmignac, 2023



**5** GENDER EQUALITY



#### Scoring for profitability and reinvestment

Name	Mkt cap bn \$	Holt CFROI	Reinv. (1-PR)		<b>Growth</b>  *Reinv)	Ор М	largin	Op M De	argin lta	Op Marg	in 1/SD10		argin avg	Average Score
					ranking sis (4x)		ing analysis x)	Decile rank (1			ing analysis x)		ing analysis x)	
BROWN-FORMAN -B	15.1	20.3	63%	12.7	2	34.4	1	2.15	2	0.2	8	36.4	1	2.5
STRYKER CORP	52.2	15.9	80%	12.7	2	18.7	3	0.19	5	0.3	4	17.6	3	2.9
THERMO FISHER	111.0	30.9	81%	25.1	1	15.5	4	1.38	3	0.6	2	14.3	4	2.1
L'OREAL	135.4	18.8	45%	8.4	4	17.9	3	0.61	4	0.7	2	16.8	3	3.5
INTUIT INC	52.6	26.5	68%	18.0	1	27.3	2	1.44	3	0.3	5	24.8	2	2.0
INTERCONTINENTAL	40.4	44.5	72%	32.1	1	51.9	1	0.58	4	0.2	7	50.1	1	2.1
NVIDIA CORP	125.9	24.3	91%	22.1	1	32.5	1	-0.58	7	0.1	9	24.9	2	2.9
WALT DISNEY CO	155.2	15.1	72%	10.8	3	17.0	3	-7.93	10	0.3	5	23.6	2	4.0
MASTERCARD INC-A	210.2	57.3	82%	47.1	1	48.7	1	-4.28	9	0.2	7	52.4	1	2.8
DIAGEO PLC	66.6	23.0	49%	11.2	3	31.4	1	0.96	3	0.5	2	28.8	1	2.4
RELX PLC	34.1	30.8	42%	12.9	2	25.8	2	0.34	4	0.2	5	24.6	2	2.6
VISA INC-CLASS A					1		1		2				1	

Stocks are given decile rankings based on **five historic factors** 

These, together, give a **combined weighted average score** from 1 (positive) to 10 (negative)

CFROI: cash flow return on investment. PR = payout ratio. Internal methodology to screen the investment universe Portfolio composition may vary over time. For illustrative purposes only. Source: Carmignac, 31/12/2018



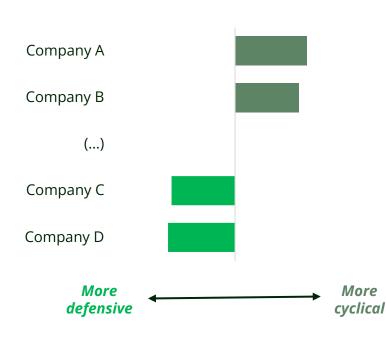


### MARKET CYCLICALITY MANAGEMENT

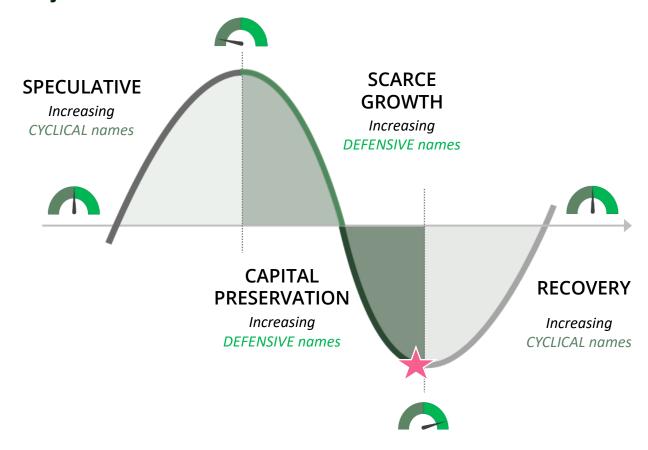
Optimisation of the weighting of our convictions based on the economic cycle

### Assessing macro sensitivity of our holdings

#### Examples:



#### Portfolio adjustment



Source: Carmignac, FactSet, 2023



### **FUND POSITIONING**

#### **TOP 10 POSITIONS**

MICROSOFT	8.7%
ELI LILLY	7.0%
THERMO FISHER	5.3%
PROCTER & GAMBLE	5.0%
COLGATE-PALMOLIVE	4.9%
NOVO NORDISK	4.5%
L'OREAL	4.1%
LONZA	3.6%
NVIDIA	3.4%
SAP	3.0%



#### Technology

- MICROSOFT
- SAP
- MASTERCARD

**Industrials** 

ASSA ABLOY

KINGSPAN

TRANSUNION

5%



30%

5%

#### Healthcare

- THERMO FISHER
- NOVO NORDISK
- ELI LILLY



18%

#### Consumers

- COLGATE
- L'OREAL
- P&G



3%

#### **Financials**

- S&P GLOBAL
- ICE

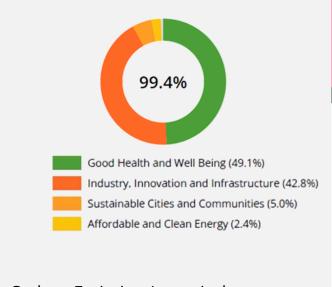


Other\*

- ALPHABET
- ORSTED

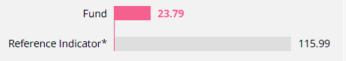
#### **POSITIVE OUTCOMES** OF OUR **SRI APPROACH**

Alignment with the UN SDGs (incl. cash)



#### Carbon Emission Intensity\*

(T CO2E/USD MN REVENUES)



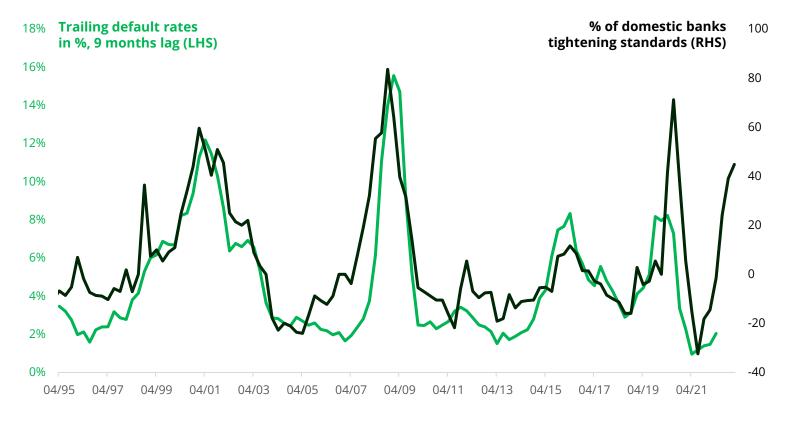
Portfolio composition may change over time. \*Other: remaining equity exposure. Source: Carmignac, 31/06/2023 on the left, 31/05/2023 on the right (ESG related data)



### WHY QUALITY WILL BE KEY

Now more than ever

#### **Evolution of default rates & credit conditions**



**NET DEBT TO EBITDA** 

CARMIGNAC
P. GRANDCHILDREN

x**0.6** 

**MSCI WORLD** 


x1.2

Source: Carmignac, Bloomberg, Moody's as of 31/05/2023



### **FUND MACRO SENSITIVITY**

Adjusting the Fund's cyclicality to growth slowdown



06/19 10/19 02/20 06/20 10/20 02/21 06/21 10/21 02/22 06/22 10/22 02/23 06/23 **More defensive** 

Portfolio composition may vary over time The trademarks and logos do not imply any affiliation with or endorsement by the respective entities. Source: Carmignac, 30/06/2023

#### **INCREASED**



Lilly

Lonza

**REDUCED** 

ıntuıt







### **KEY TAKE AWAYS**

### A ROBUST PROCESS TO UNEARTH COMPOUNDERS

Structured and quantifiable process to identify companies that can compound their earnings over time and optimized market cyclicality



### HIGH CONVICTION / ACTIVE MANAGEMENT

High active share ~86% Focused portfolio of 41 stocks

SUSTAINABLE INVESTMENT OBJECTIVE

SFDR Fund Classification: Article 9\* UN SDGs Alignment: 99.4% (including cash)

\*SFDR Fund Classification: Article 9 starting 1st January 2022. Sustainable Finance Disclosure Regulation (SFDR) 2019/2088. For more information, please refer to: https://www.carmignac.lu/en\_GB/responsible-investment/in-practice-47444 Source: Carmignac, June 2023



## Q&A SESSION





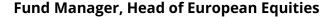


### **EXPERIENCED PORTFOLIO MANAGERS**



**Mark DENHAM** 

33 years experience



Mark joined Carmignac in 2016 as portfolio managers of Carmignac Portfolio Grande Europe.

Previously Head of Pan European Equities at Aviva Investors (UK), managing approx. € 5bn mainly invested through institutional mandates.

He graduated from Cambridge University with a degree in Natural Sciences and holds a Postgraduate Certificate in Advanced Mathematics.



**Obe EJIKEME** 

20 years experience

#### **Fund Manager, Quantitative Equity Analyst**

Obe joined Carmignac in 2014 as Quantitative Equity Analyst.

He started his career in 2003 at FactSet Research Systems as a Senior Consultant. Then, he worked for seven years at Bank of America Merrill Lynch where he was Head of European Equity and Quantitative Strategy.

Obe holds a Bachelor in Computer Science from the University of Hull.

Complementary expertise: fundamental approach and quantitative analysis

Ongoing **collaboration** within the team and **synergy** with other **Carmignac teams** and analysts

Source: Carmignac, 2023



### **ID** CARD

<b>Objective/</b> Reference Indicator	<ul> <li>Seeking to generate positive returns over the long term while mitigating downside risks. The objective of the Sub-Fund is to achieve long-term capital growth and involves actives, flexible management with a focus on equity markets.</li> <li>The Sub-Fund seeks to invest sustainably for long-term growth and implements a socially responsible investment approach. Details on how the socially responsible investment approach is applied at Carmignac can be found under "Socially responsible investment (SRI)" in the "About Us" section on the following website: www.Carmignac.com</li> <li>Reference Indicator: MSCI WORLD NR (USD) index calculated net dividends reinvested (Bloomberg code: M1WO)</li> </ul>			
Investment Universe/ Morningstar category	Developed Market Equities     Global Large-Cap Growth Equity			
<b>Investment Process</b> Performance drivers	<ul> <li>Bottom-up stock picking with a particular focus on quality growth companies</li> <li>Quantitative input to adapt the portfolio to the market cyclicality</li> <li>Embeds a socially responsible approach at all steps of the process</li> </ul>			
Legal	Legal form: UCITS SICAV structure Income allocation: Accumulation Base currency: EUR Redemption period: Daily Lock-up: N/A Notice Period: N/A	Inception date: 31/05/2019 Auditor: PricewaterhouseCoopers Administrator: CACEIS Bank, Luxembourg Branch Available share class: A EUR Acc ( <i>LU1966631001</i> ), F EUR Acc ( <i>LU2004385154</i> ), W EUR Acc ( <i>LU1966630961</i> )		
	AUM Strateg	gy: 260€ Mln		

Source: Carmignac at 30/06/2023



### **PERFORMANCE OVERVIEW**

#### Carmignac Portfolio Grandchildren

#### Calendar Performance - F EUR Acc

(%)	Fund	Ref. Indicator*
2018	n.a.	n.a.
2019	15.87	15.49
2020	19.88	6.33
2021	29.13	31.07
2022	-23.70	-12.78
2023	20.61	12.58

#### **Annualized Performance**

(%)	Fund	Ref. Indicator*
3 years	11.0	13.3
5 years	n.a.	n.a.
Inception**	12.6	11.9

#### Table of fees

One-off costs upon entry or exit					
Entry costs	4,00 % of the amount you pay in when entering this investment. This is the most you will be charged. The person selling you the product will inform you of the actual charge.				
Exit costs	We do not charge an exit fee for this product.				
Ongoing costs taken each year					
Management fees and other administrative or operating costs	1,70% of the value of your investment per year. This estimate is based on actual costs over the past year.				
Transaction costs	0,34% of the value of your investment per year. This is an estimate of the costs incurred when we buy and sell the investments underlying the product. The actual amount varies depending on the quantity we buy and sell.				
Incidental costs taken under specific conditions					
Performance fees	20,00% when the share class overperforms the Reference indicator during the performance period. It will be payable also in case the share class has overperformed the reference indicator but had a negative performance. Underperformance is clawe back for 5 years. The actual amount will vary depending on how well your investment performs. The aggregated cost estimation above includes the average over the last 5 years, or since the product creation if it is less than 5 years.				

<sup>\*</sup>Reference indicator: MSCI AC WORLD (USD, Reinvested net dividends). \*\*Inception date: 31/05/2019. Performance are net of fees (excluding possible entrance fees charged by the distributor). Past performance is not necessarily indicative of future performance. The return may increase or decrease as a result of currency fluctuations. **Table of fees:** Entry charges paid to distributors. No redemption fees. Conversion charges: this is the maximum that might be taken out of your money before it is invested / before the proceeds of your investment are paid out. Ongoing charges are based on the expenses for the last financial year ended. They may vary from year to year and do not include performance fees or transaction costs. Variable Management Charge: 20% of the outperformance once performance since the start of the year exceeds that of the reference indicator and if no past underperformance still needs to be offset. Source: Carmignac, 30/06/2023



### MAIN RISKS OF THE FUND - ALL COUNTRIES (UK EXCLUDED) CARMIGNAC PORTFOLIO GRANDCHILDREN - F EUR ACC

#### **EQUITY**

The Fund may be affected by stock price variations, the scale of which is dependent on external factors, stock trading volumes or market capitalization.


#### **CURRENCY**

Currency risk is linked to exposure to a currency other than the Fund's valuation currency, either through direct investment or the use of forward financial instruments.

#### **DISCRETIONARY MANAGEMENT**

Anticipations of financial market changes made by the Management Company have a direct effect on the Fund's performance, which depends on the stocks selected.

The Fund presents a risk of loss of capital









Source: Carmignac at 30/06/2023. Risk Scale from the KID (Key Information Document). Risk 1 does not mean a risk-free investment. This indicator may change over time.



## MAIN RISKS OF THE FUND — ONLY UK CARMIGNAC PORTFOLIO GRANDCHILDREN - FW EUR ACC

#### **EQUITY**

The Fund may be affected by stock price variations, the scale of which is dependent on external factors, stock trading volumes or market capitalization.


#### **CURRENCY**

Currency risk is linked to exposure to a currency other than the Fund's valuation currency, either through direct investment or the use of forward financial instruments.

#### **DISCRETIONARY MANAGEMENT**

Anticipations of financial market changes made by the Management Company have a direct effect on the Fund's performance, which depends on the stocks selected.

The Fund presents a risk of loss of capital









Source: Carmignac at 30/06/2023. Risk Scale from the KID (Key Information Document). Risk 1 does not mean a risk-free investment. This indicator may change over time.



### **DISCLAIMER**

#### This is a marketing communication. This document is intended for professional clients.

The decision to invest in the promoted fund should take into account all its characteristics or objectives as described in its prospectus. This material may not be reproduced, in whole or in part, without prior authorisation from the Management Company. This material does not constitute a subscription offer, nor does it constitute investment advice. This material is not intended to provide, and should not be relied on for, accounting, legal or tax advice. This material has been provided to you for informational purposes only and may not be relied upon by you in evaluating the merits of investing in any securities or interests referred to herein or for any other purposes. The information contained in this material may be partial information and may be modified without prior notice. They are expressed as of the date of writing and are derived from proprietary and non-proprietary sources deemed by Carmignac to be reliable, are not necessarily all-inclusive and are not guaranteed as to accuracy. Access to the Funds may be subject to restrictions regarding certain persons or countries. This material is not directed to any person in any jurisdiction where (by reason of that person's nationality, residence or otherwise) the material or availability of this material is prohibited. Persons in respect of whom such prohibitions apply must not access this material. Taxation depends on the situation of the individual. The Funds are not registered for retail distribution in Asia, in Japan, in North America, nor are they registered in South America. Carmignac Funds are registered in Singapore as restricted foreign scheme (for professional clients only). The Funds have not been registered under the US Securities Act of 1933. The Funds may not be offered or sold, directly or indirectly, for the benefit or on behalf of a «U.S. person», according to the definition of the US Regulation S and FATCA. Company. The risks, fees and ongoing charges are described in the KIID/KID. The KIID/KID must be made available to the subscriber prior to subscription. The subscriber must read the KID/KID. Investors may lose some or all their capital, as the capital in the funds are not guaranteed. The Funds' prospectus, KIDs, KIDs, NAV and annual reports are available at www.carmignac.com, or upon request to the Management Company. Investors have access to a summary of their rights in French, English, German, Dutch, Spanish, Italian at section 6 of "regulatory information page" on the following link: https://www.carmignac.com/en\_US Carmignac Portfolio refers to the sub-funds of Carmignac Portfolio SICAV, an investment company under Luxembourg law, conforming to the UCITS Directive. The French investment funds (fonds communs de placement or FCP) are common funds in contractual form conforming to the UCITS or AIFM Directive under French law. The Management Company can cease promotion in your country anytime. Past performance is not necessarily indicative of future performance. Performances are net of fees (excluding possible entrance fees charged by the distributor). The return may increase or decrease as a result of currency fluctuations, for the shares which are not currency-hedged. Reference to certain securities and financial instruments is for illustrative purposes to highlight stocks that are or have been included in the portfolios of funds in the Carmignac range. This is not intended to promote direct investment in those instruments, nor does it constitute investment advice. The Management Company is not subject to prohibition on trading in these instruments prior to issuing any communication. The portfolios of Carmignac funds may change without previous notice. The reference to a ranking or prize, is no guarantee of the future results of the UCIS or the manager. Morningstar Rating™: © 2023 Morningstar, Inc. All Rights Reserved. The information contained herein: is proprietary to Morningstar and/or its content providers; may not be copied or distributed; and is not warranted to be accurate, complete or timely. Neither Morningstar nor its content providers are responsible for any damages or losses arising from any use of this information. Citywire Fund Manager Ratings and Citywire Rankings are proprietary to Citywire Financial Publishers Ltd ("Citywire") and © Citywire 2022. All rights reserved. Citywire information is proprietary and confidential to Citywire Financial Publishers Ltd ("Citywire"), may not be copied and Citywire excludes any liability arising out its use. Copyright: The data published in this presentation are the exclusive property of their owners, as mentioned on each page. In Switzerland: the prospectus, KIDs and annual report are available at www.carmignac.ch, or through our representative in Switzerland, CACEIS (Switzerland), S.A., Route de Signy 35, CH-1260 Nyon. The paying agent is CACEIS Bank, Montrouge, succursale de Nyon/Suisse, Route de Signy 35, 1260 Nyon. UK: This document was prepared by Carmignac Gestion and/or Carmignac Gestion Luxembourg and is being distributed in the UK by Carmignac Gestion Luxembourg UK Branch (Registered in England and Wales with number FC031103, CSSF agreement of 10/06/2013).

CARMIGNAC GESTION - 24, place Vendôme - F-75001 Paris - Tél : (+33) 01 42 86 53 35.

Investment management company approved by the AMF -Public limited company with share capital of € 15,000,000 - RCS Paris B 349 501 676.

CARMIGNAC GESTION Luxembourg - City Link - 7, rue de la Chapelle - L-1325 Luxembourg - Tel : (+352) 46 70 60 1. Subsidiary of Carmignac Gestion. Investment fund management company approved by the CSSF. Public limited company with share capital of € 23,000,000 - RC Luxembourg B 67 549.

